

Q.PEAK DUO-G5+ 315-335

AWARD-WINNING HIGH PERFORMANCE



VIDE 1/2016 Auality Tested 1 w degradation 2 optimized durability 2 continuus line monitoring

> www.VDEinfo.com ID. 40032587



Solar, Power









Q.ANTUM TECHNOLOGY: LOW LEVELISED COST OF ELECTRICITY Higher yield per surface area, lower BOS costs, higher power classes, and an efficiency rate of up to 20.2%.



INNOVATIVE ALL-WEATHER TECHNOLOGY Optimal yields, whatever the weather with excellent low-light and temperature behaviour.

ENDURING HIGH PERFORMANCE

Long-term yield security with Anti LID Technology, Anti PID Technology¹, Hot-Spot Protect and Traceable Quality Tra.Q™.



EXTREME WEATHER RATING

High-tech aluminum alloy frame, tested to the extreme in Australia for Australian Conditions at James Cook University Cyclone Testing Station.



A RELIABLE INVESTMENT

Inclusive 25-year product warranty and 25-year linear performance warranty².



STATE OF THE ART MODULE TECHNOLOGY

Q.ANTUM DUO combines cutting edge cell separation and innovative wiring with Q.ANTUM Technology.

 1 APT test conditions according to IEC/TS 62804-1:2015, method B (–1500V, 168h) 2 See data sheet on rear for further information.

THE IDEAL SOLUTION FOR:



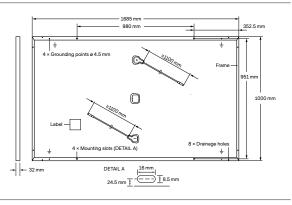


Rooftop arrays on commercial/industrial buildings



MECHANICAL SPECIFICATION

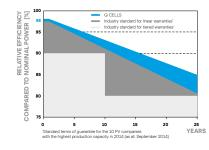
Format	1685mm imes 1000mm imes 32mm (including frame)
Weight	18.7kg
Front Cover	3.2mm thermally pre-stressed glass with anti-reflection technology
Back Cover	Composite film
Frame	Black anodised aluminium
Cell	6 × 20 monocrystalline Q.ANTUM solar half cells
Junction box	53-101 mm × 32-60 mm × 15-18 mm Protection class IP67, with bypass diodes
Cable	4 mm² Solar cable; (+) ≥1100 mm, (-) ≥1100 mm
Connector	Stäubli MC4; IP68



	ELECTRICAL CHARACTERISTICS									
PO	WER CLASS			315	320	325	330	335		
MINIMUM PERFORMANCE AT STANDARD TEST CONDITIONS, STC1 (POWER TOLERANCE +5W / -0W)										
Minimum	Power at MPP ¹	P _{MPP}	[W]	315	320	325	330	335		
	Short Circuit Current ¹	I _{sc}	[A]	10.04	10.09	10.14	10.20	10.25		
	Open Circuit Voltage ¹	V _{oc}	[V]	39.87	40.13	40.40	40.66	40.92		
	Current at MPP	I _{MPP}	[A]	9.55	9.60	9.66	9.71	9.76		
	Voltage at MPP	V _{MPP}	[V]	32.98	33.32	33.65	33.98	34.31		
	Efficiency1	η	[%]	≥18.7	≥19.0	≥19.3	≥19.6	≥19.9		
MI	NIMUM PERFORMANCE AT NORMAL	OPERATING CONI	DITIONS, NN	10T ²						
	Power at MPP	P _{MPP}	[W]	235.8	239.5	243.2	247.0	250.7		
Minimum	Short Circuit Current	I _{sc}	[A]	8.09	8.13	8.17	8.22	8.26		
	Open Circuit Voltage	V _{oc}	[V]	37.59	37.84	38.09	38.34	38.59		
	Current at MPP	I _{MPP}	[A]	7.52	7.56	7.60	7.64	7.69		
	Voltage at MPP	V _{MPP}	[V]	31.36	31.68	32.00	32.31	32.62		

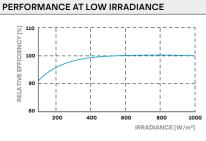
¹Measurement tolerances P_{MPP} ±3%; I_{Sci} V_{oc} ±5% at STC: 1000 W/m², 25±2°C, AM 1.5 according to IEC 60904-3 • 2800 W/m², NMOT, spectrum AM 1.5

Q CELLS PERFORMANCE WARRANTY



At least 98% of nominal power during first year. Thereafter max. 0.54% degradation per year. At least 93.1% of nominal power up to 10 years. At least 85% of nominal power up to 25 years.

All data within measurement tolerances. Full warranties in accordance with the warranty terms of the Q CELLS sales organisation of your respective country.



Typical module performance under low irradiance conditions in comparison to STC conditions (25 $^{\circ}\text{C},$ 1000 W/m²).

TEMPERATURE COEFFICIENTS

Temperature Coefficient of Isc	α	[%/K]	+0.04	Temperature Coefficient of V_{oc}	β	[%/K]	-0.27
Temperature Coefficient of P _{MPP}	Ŷ	[%/K]	-0.36	Nominal Module Operating Temperature	NMOT	[°C]	43±3

PROPERTIES FOR SYSTEM DESIGN

Maximum System Voltage	V _{SYS}	[V]	1000	PV module classification	Class II
Maximum Reverse Current	I _R	[A]	20	Fire Rating based on ANSI / UL 1703	С
Max. Design Load, Push / Pull		[Pa]	3600/2667	Permitted Module Temperature	-40°C - +85°C
Max. Test Load, Push / Pull		[Pa]	5400/4000	on Continuous Duty	

QUALIFICATIONS AND CERTIFICATES

PACKAGING INFORMATION

VDE Quality Tested, IEC 61215:2016; IEC 61730:2016;	Number of Modules per Pallet	32
This data sheet complies with DIN EN 50380.	Number of Pallets per Trailer (24t)	30
	Number of Pallets per 40' HC-Container (26t)	26
	Pallet Dimensions (L × W × H)	1760 × 1150 × 1190 mm
	Pallet Weight	642 kg

Note: Installation instructions must be followed. See the installation and operating manual or contact our technical service department for further information on approved installation and use of this product.

Made in Korea

Hanwha Q CELLS Australia Pty Ltd

Suite 1, Level 1, 15 Blue Street, North Sydney, NSW 2060, Australia | TEL +61 (0)2 9016 3033 | FAX +61 (0)2 9016 3032 | EMAIL q-cells-australia@q-cells.com | WEB www.q-cells.com/au

